




FISCAL YEAR 2022


July 1, 2021 to June 30, 2022

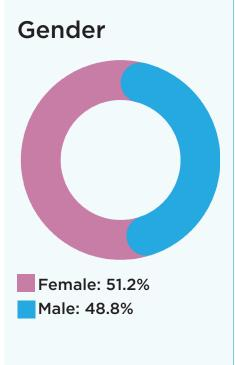
State Comptroller Natalie Braswell

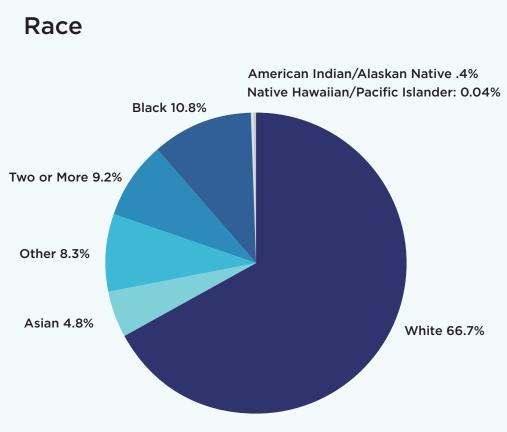
Demographics

State Population





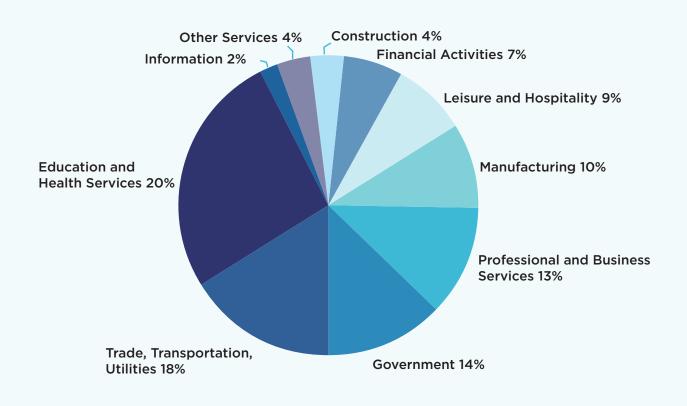




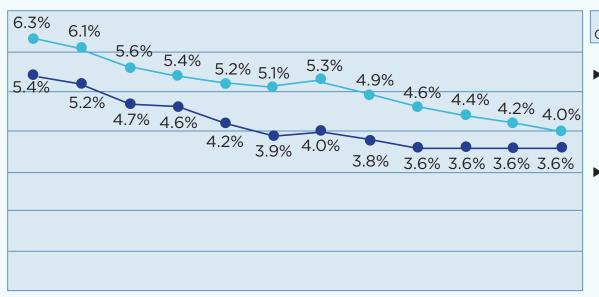
Source: U.S. Census Bureau

Economy

Connecticut's Economy by Sector



Unemployment Rates



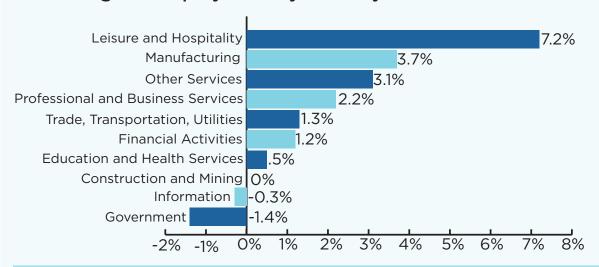
CT Rates U.S. Rates

- ► Connecticut gained 25,700 nonfarm jobs over FY22
- ➤ 7 industry sectors grew, one remained flat, two declined

Jul Aug Sept Oct Nov Dec Jan Feb Mar Apr May Jun 2021 2022

Economy

Net Change in Employment by Industry



Connecticut Economy Fast Facts



2nd highest per capita income in U.S at \$83,294 and is 130% of U.S. national average



Median household income: \$79,855



CT recovered **83.4% of the 289,400 jobs** lost during the COVID-19 recession



CT has 14 of the businesses on the Fortune 500 list

Fiscal Year '22 Results

General Fund Revenue: \$21,990,935,167 General Fund Expenditures: \$20,655,130,552



- ▶ Revenue Volatility Transfer to Budget Reserve Fund: \$3,047,454,473
- ► Excess Revenue transfer to State Employees Retirement System: \$1,942,390,940
 ► Excess Revenue transfer to Teacher's Retirement System: \$903,642,800

| Fiscal Year | General Fund | d Result |
|-------------|-----------------|----------|
| 2011 | \$236,922,515 | Surplus |
| 2012 | -\$143,516,880 | Deficit |
| 2013 | \$398,035,212 | Surplus |
| 2014 | \$248,479,871 | Surplus |
| 2015 | -\$113,168,010 | Deficit |
| 2016 | -\$170,418,432 | Deficit |
| 2017 | -\$22,696,231 | Deficit |
| 2018 | -\$482,860,543 | Deficit |
| 2019 | \$370,597,419 | Surplus |
| 2020 | \$38,709,505 | Surplus |
| 2021 | \$475,864,135 | Surplus |
| 2022 | \$1,261,379,211 | Surplus |

| Fiscal Year | Rainy Day Fund Balance | | |
|-------------|------------------------|--|--|
| 2012 | \$93,454,180 | | |
| 2013 | \$270,689,492 | | |
| 2014 | \$519,169,363 | | |
| 2015 | \$406,001,3533 | | |
| 2016 | \$235,582,920 | | |
| 2017 | \$212,886,689 | | |
| 2018 | \$1,201,359,428 | | |
| 2019 | \$2,505,537,507 | | |
| 2020 | \$3,035,853,798 | | |
| 2021 | \$4,254,401,879 | | |
| 2022 | \$3,111,959,267 | | |
| 2023 | \$3,313,380,000 | | |

- ▶ Reducing the state's unfunded liability will save Connecticut Taxpayers \$11.5 billion over coming decades.
- ▶ As a result of fiscal accountability practices and reducing unfunded liability, Connecticut has received several bond upgrades.

State Government

State Employees by Sector

| Government Function | 2022 | 2021 | 2020 | 2019 | 2018 |
|---------------------------------|--------|--------|--------|--------|--------|
| Legislative | 655 | 766 | 681 | 656 | 661 |
| General Government | 3,470 | 3,274 | 3,070 | 2,929 | 2,964 |
| Regulation & Protection | 3,733 | 3,936 | 3,822 | 3,496 | 3,578 |
| Conservation & Development | 1,295 | 1,421 | 1,396 | 1,172 | 1,173 |
| Health & Hospital | 6,022 | 6,374 | 6,584 | 3,668 | 3,568 |
| Transportation | 3,085 | 3,181 | 3,256 | 2,995 | 3,051 |
| Human Services | 1,873 | 2,054 | 2,089 | 4,008 | 3,961 |
| Education, Libraries, & Museums | 18,592 | 18,627 | 24,309 | 15,911 | 16,104 |
| Corrections | 8,416 | 8,743 | 9,094 | 8,599 | 8,069 |
| Judicial | 4,905 | 4,886 | 4,066 | 4,106 | 4,018 |
| Total Employees | 52,046 | 53,262 | 58,367 | 47,540 | 47,147 |

Total Payroll: \$5.07 Billion



▶ Salary & Wages: \$4.5 Billion
▶ Overtime: \$324 Million
▶ Other Pay: \$216 Million

Education



of residents are a High School graduate or higher



of residents have a Bachelor's Degree or higher



There are 44 colleges and universities in Connecticut enrolling 185,352 students

Source: U.S. Census Bureau

Connecticut Education Rankings



1st in college readiness (source: U.S. News)



1st best Community College System (source: Wallet Hub)



2nd best school system (source: Wallet Hub)



3rd for Pre-k education (source: U.S. News)

Superlatives

Connecticut boasts high ranks in the following categories:



1st highest net migration of high-earning young professionals in New England (source: SmartAsset)



3rd for public health and quality, accessible healthcare (source: U.S. News)



4th best state to work from home from (source: Wallet Hub)



5th for public safety (source: U.S. News)



5th highest Minimum Wage in the country at \$14.00



5th healthiest state based on low mortality, obesity, and suicide (source: U.S. News)



6th for lowest crime & incarceration (source: U.S. News)



7th best state for gender equality (source: U.S. News)