

### **Public Dashboard**

Reporting Period: Calendar Year 2021

Includes all covered plan participants (Active, Non-Medicare Retirees and Medicare Retirees) unless otherwise noted



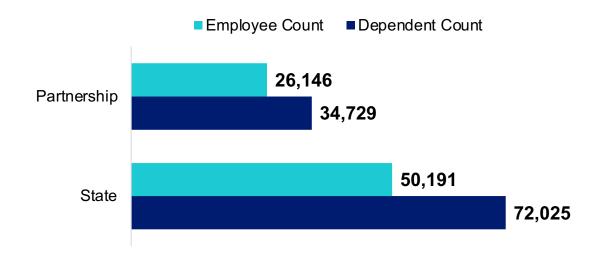
## Table of Contents

- Page 3 Enrollment (Actives)
- Page 4 Enrollment (Retirees)
- Page 5 Plan Paid By Setting
- Page 9 Plan Paid By Age Band and Gender
- Page 13 Emergency Room Visits
- Page 17 Top 15 Drugs
- Page 21 Top 15 Prescription Drug Disease Indications
- Page 25 Top 15 Diagnosis Categories for Medical Claims
- Page 29 Distribution of Claims By Membership



# Enrollment: Actives Calendar Year 2021

### Average Employee and Dependent Counts



#### **Average Employee and Dependent Counts**

Line of Business	Employee Count	Dependent Count	Total Count	PEPM <sup>1</sup>
Partnership	26,146	34,729	60,875	\$1,095.99
State	50,191	72,025	122,217	\$1,324.19
Total	76,338	106,755	183,092	\$1,246.03



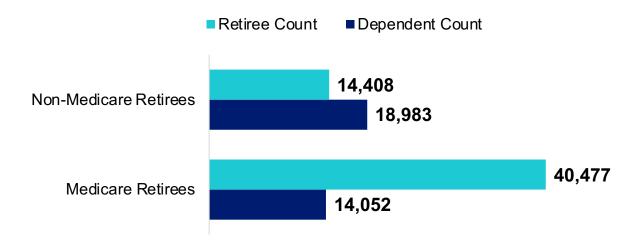
<sup>&</sup>lt;sup>1</sup> Per Employee Per Month

<sup>&</sup>lt;sup>2</sup> Partnership is higher due to membership located in counties that have a higher average cost of care, Regional pricing adjustments account for this disparity.

### Enrollment: Retirees

### Calendar Year 2021

### Average Retiree and Dependent Counts



#### **Average Retiree and Dependent Counts**

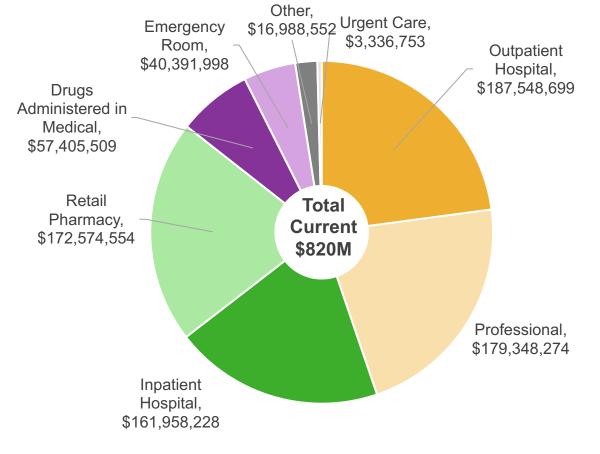
Status	Retiree Count	Dependent Count	Total Count	PEPM <sup>1</sup>
Non-Medicare Retirees	14,408	18,983	33,391	\$1,576
Medicare Retirees	40,477	14,052	54,529	\$1,209

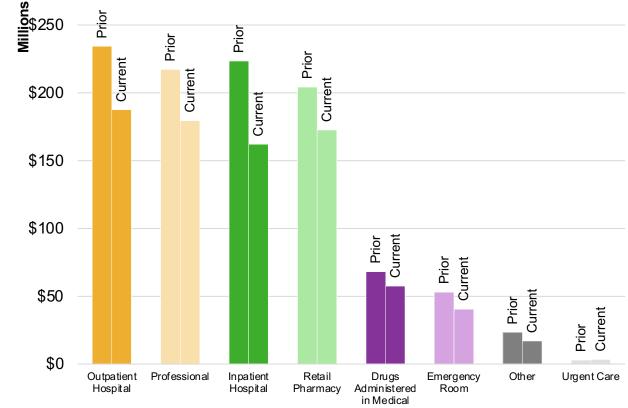


# Plan Paid By Setting – State Plan Active Population Calendar Year 2021



Total: **Prior – \$1.03B Current – \$820M** 



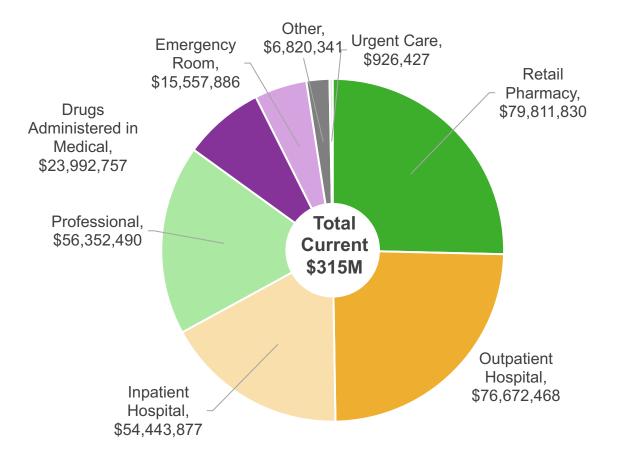


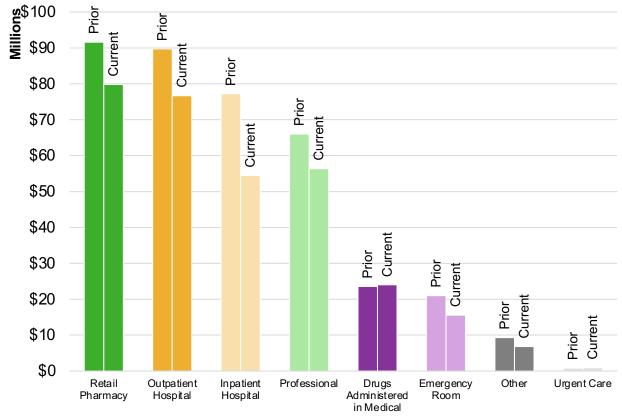


# Plan Paid By Setting — State Plan Non-Medicare Retirees Calendar Year 2021

#### Current vs Prior

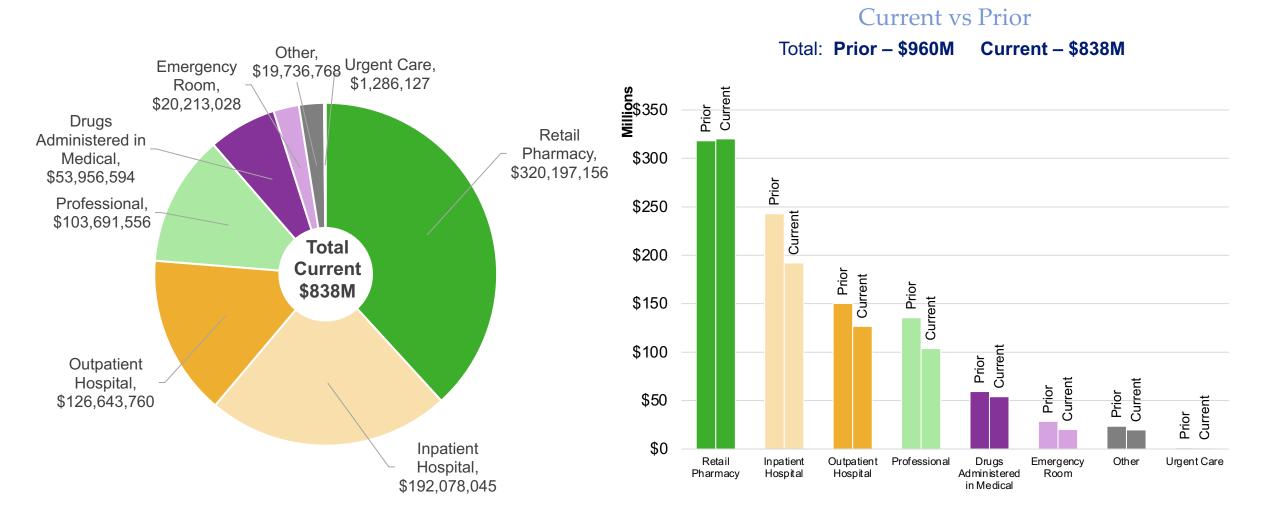
Total: Prior – \$379M Current – \$315M







# Plan Paid By Setting – State Plan Medicare Retirees Calendar Year 2021



### Plan Paid By Setting — Partnership Plan (includes retirees) Calendar Year 2021

\$20

\$0

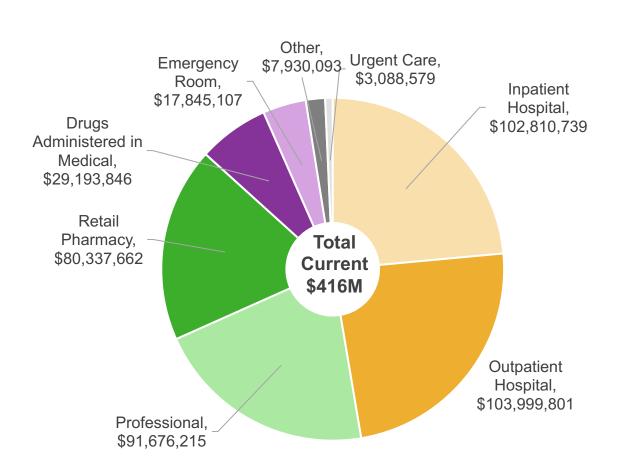
Inpatient

Hospital

Outpatient

Hospital

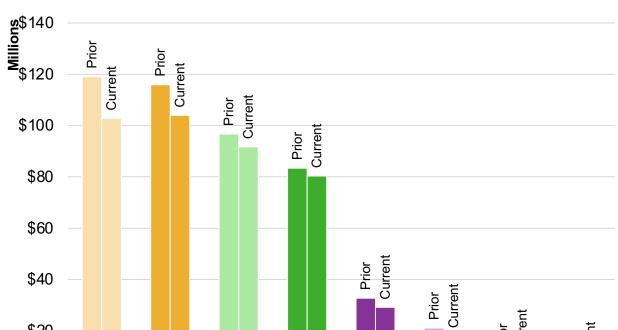
Professional



#### Current vs Prior

**Current – \$416M** 

Total: **Prior – \$481M** 



Retail

Pharmacv

Drugs

Administered

in Medical

Emergency

Room

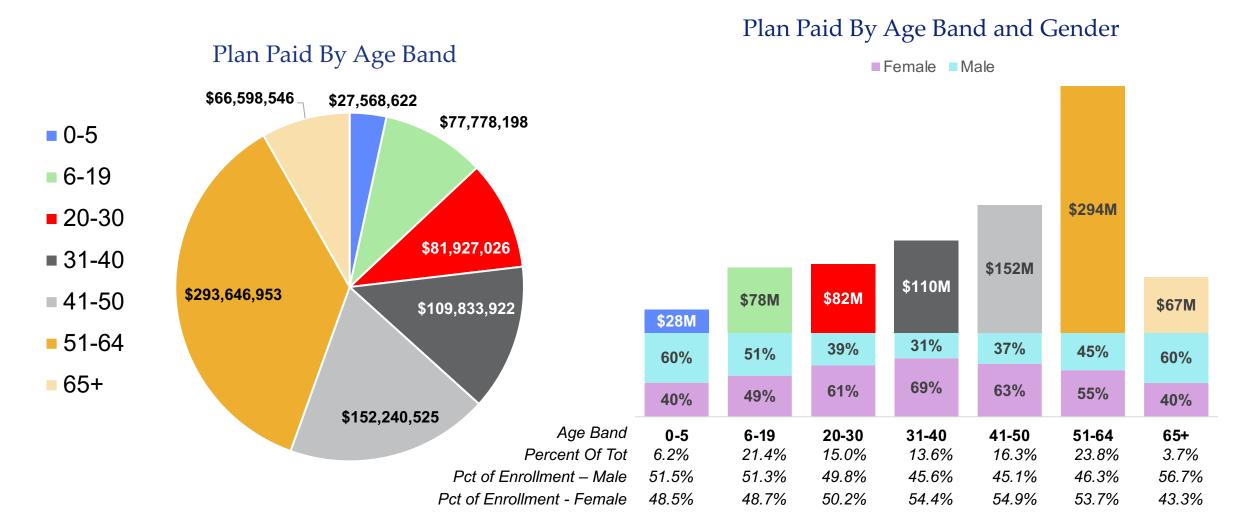


Urgent Care

Prior

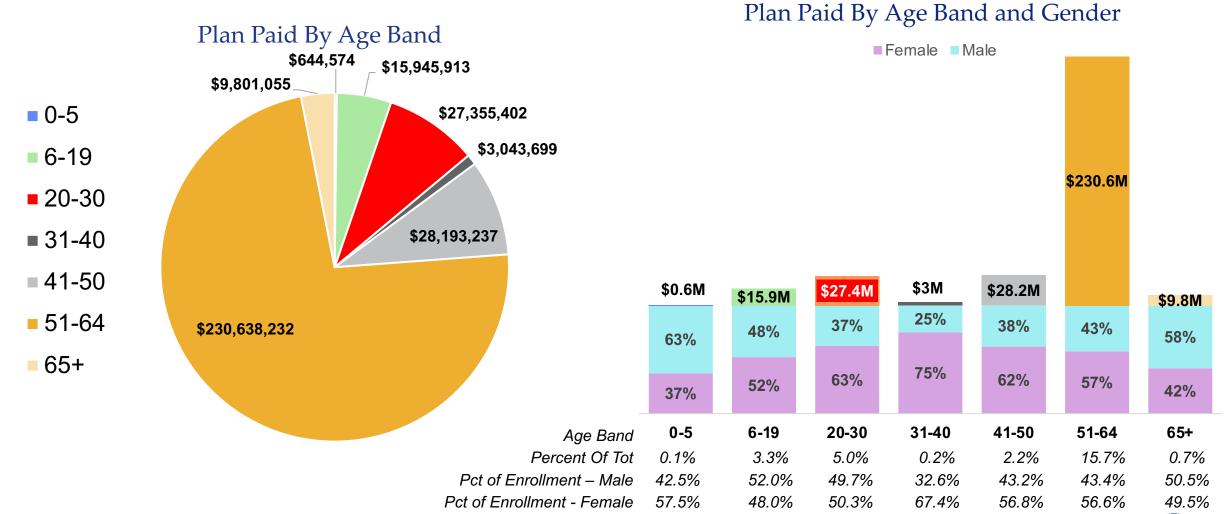
Other

## Plan Paid By Age and Gender – State Plan Active Population Calendar Year 2021

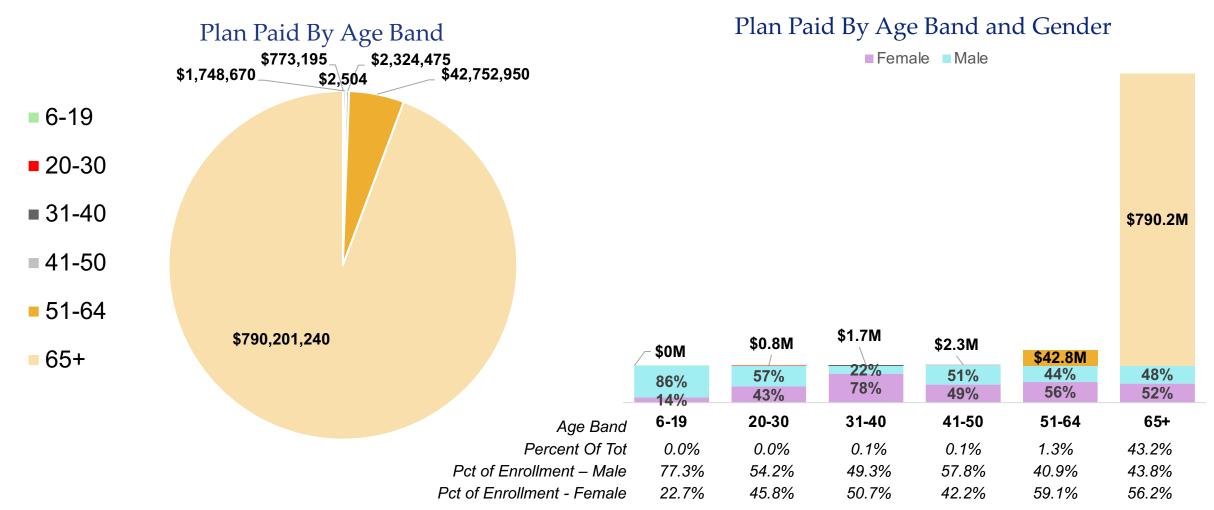




## Plan Paid By Age and Gender – State Plan Non-Medicare Calendar Year 2021



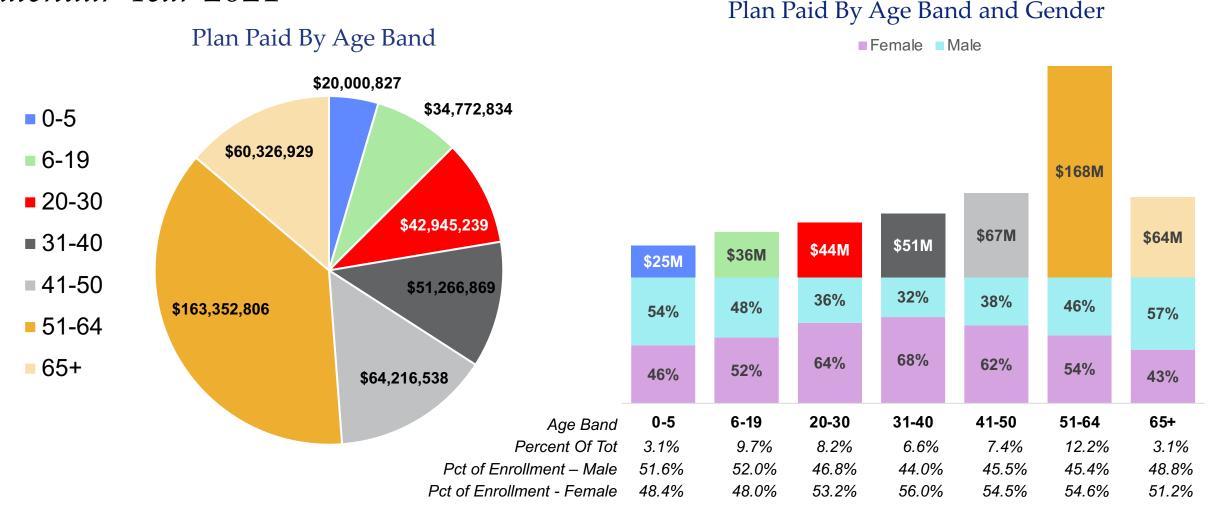
## Plan Paid By Age and Gender – State Plan Medicare Retirees Calendar Year 2021



### Plan Paid By Age and Gender – Partnership Plan (includes

retirees)

Calendar Year 2021



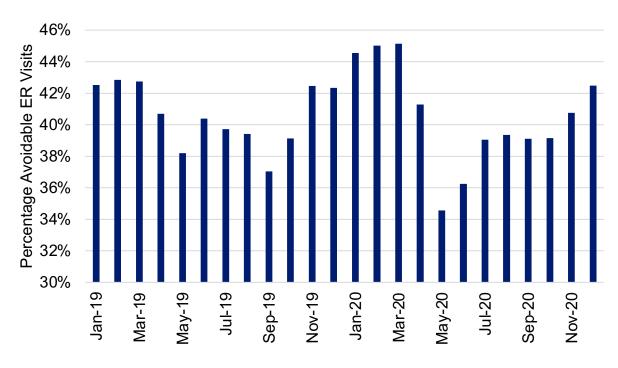


## Emergency Room Visits - State Plan Active Population Calendar Year 2021

### ER Visits Per Month



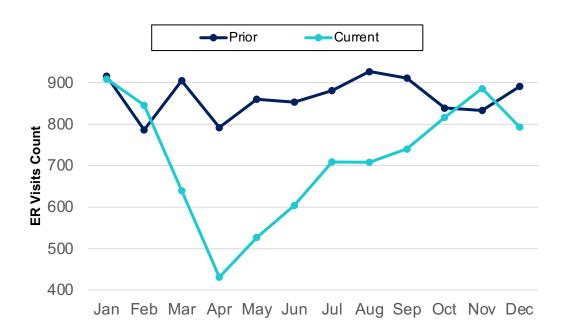
State Fiscal Year	Total ER Visits	Visits per 1,000 Covered Lives
Current	22,129	182
Prior	26,882	221



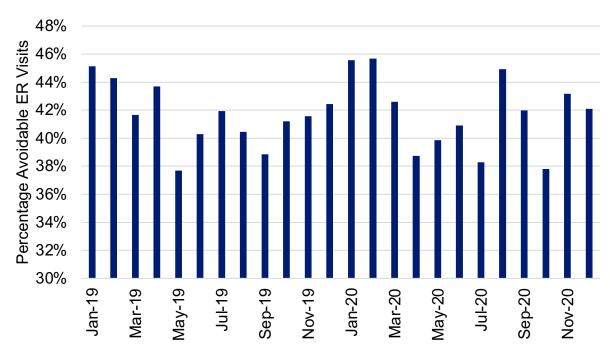


## Emergency Room Visits - State Plan Non-Medicare Retirees Calendar Year 2021

### ER Visits Per Month



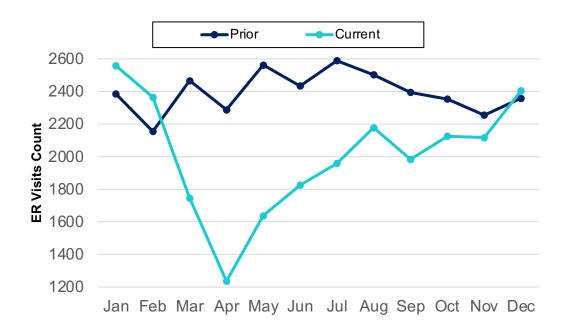
State Fiscal Year	Total ER Visits	Visits per 1,000 Covered Lives
Current	8,609	258
Prior	10,394	315



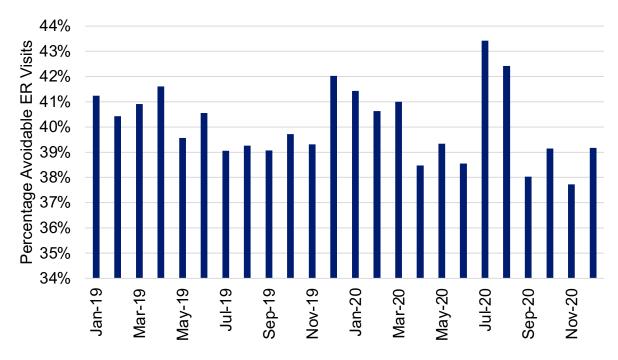


## Emergency Room Visits - State Plan Medicare Retirees Calendar Year 2021

### ER Visits Per Month



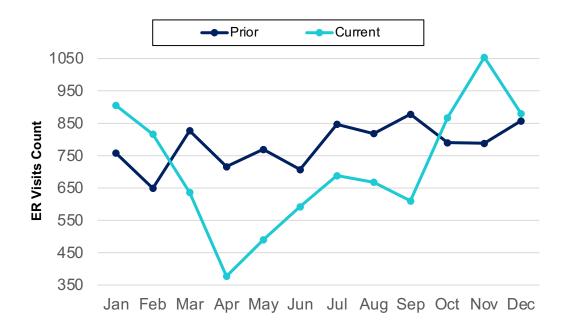
State Fiscal Year	Total ER Visits	Visits per 1,000 Covered Lives
Current	24,135	443
Prior	28,745	542



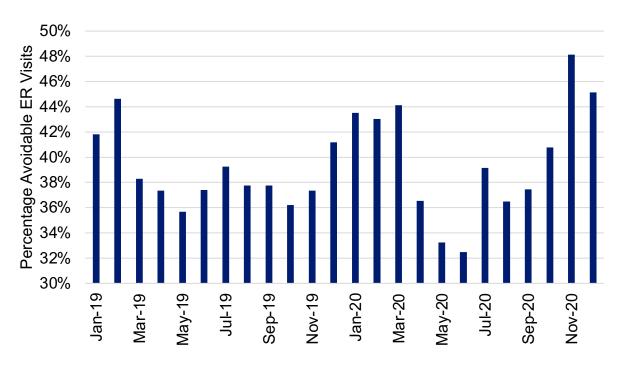


## Emergency Room Visits - Partnership Plan (includes retirees) Calendar Year 2021

### ER Visits Per Month



State Fiscal Year	Total ER Visits	Visits per 1,000 Covered Lives
Current	8,583	140
Prior	9,404	167





# Top 15 Drugs – State Plan Active Population Calendar Year 2021 By Plan Paid

Rank	Drug	Disease Indication	Total Plan Paid	Script Count	Cost Per Script
1	HUMIRA PEN	Autoimmune Disease	\$9,449,299	2,096	\$4,508
2	STELARA	Psoriasis	\$5,499,510	539	\$10,203
3	DUPIXENT	Skin Disorders	\$4,436,316	1,541	\$2,879
4	TRIKAFTA	Cystic Fibrosis	\$3,698,985	151	\$24,497
5	EXONDYS 51	Muscle Relaxant	\$2,667,584	40	\$66,690
6	REVLIMID	Oncology	\$2,575,906	157	\$16,407
7	TECFIDERA	Multiple Sclerosis	\$2,571,193	408	\$6,302
8	VYVANSE	ADHD	\$2,490,173	8,670	\$287
9	XOLAIR	Asthma/COPD	\$2,435,863	1,056	\$2,307
10	XYREM	Narcolepsy	\$2,084,578	149	\$13,990
11	ENBREL SURECLICK	Autoimmune Disease	\$1,930,784	735	\$2,627
12	BIKTARVY	Viral Infections/HIV AIDS	\$1,930,464	653	\$2,956
13	SKYRIZI	Psoriasis	\$1,829,123	147	\$12,443
14	OTEZLA	Autoimmune Disease	\$1,808,291	848	\$2,132
15	OZEMPIC	Diabetes	\$1,579,823	2162	\$731

# Top 15 Drugs – State Plan Non-Medicare Retirees Calendar Year 2021 By Plan Paid

Rank	Drug	Disease Indication	Total Plan Paid	Script Count	Cost Per Script
1	HUMIRA PEN	Autoimmune Disease	\$4,439,779	788	\$5,634
2	STELARA	Psoriasis	\$1,998,388	140	\$14,274
3	REVLIMID	Oncology	\$1,921,897	131	\$14,671
4	DUPIXENT	Skin Disorders	\$1,180,691	420	\$2,811
5	TRIKAFTA	Cystic Fibrosis	\$1,160,318	50	\$23,206
6	<b>ENBREL SURECLICK</b>	Autoimmune Disease	\$1,126,045	353	\$3,190
7	XOLAIR	Asthma/COPD	\$1,055,050	355	\$2,972
8	TRULICITY	Diabetes	\$935,494	1,004	\$932
9	OZEMPIC	Diabetes	\$835,721	1,064	\$785
10	IBRANCE	Oncology	\$801,177	68	\$11,782
11	WIXELA INHUB	Asthma/COPD	\$771,118	995	\$775
12	IMBRUVICA	Oncology	\$753,236	62	\$12,149
13	VICTOZA	Diabetes	\$731,208	789	\$927
14	SKYRIZI	Psoriasis	\$728,691	49	\$14,871
15	JANUVIA	Diabetes	\$676,025	1339	\$505

# Top 15 Drugs – State Plan Medicare Retirees Calendar Year 2021 By Plan Paid

Rank	Drug	Disease Indication	Total Plan Paid	Script Count	Cost Per Script
1	ELIQUIS	Blood Disorders	\$11,649,297	18,180	\$641
2	REVLIMID	Oncology	\$10,229,660	621	\$16,473
3	IMBRUVICA	Oncology	\$7,030,191	502	\$14,004
4	HUMIRA PEN	Autoimmune Disease	\$6,467,537	685	\$9,442
5	XARELTO	Blood Disorders	\$6,113,957	8,265	\$740
6	JANUVIA	Diabetes	\$5,092,199	6302	\$808
7	RESTASIS	Ophthalmology	\$4,576,545	4,348	\$1,053
8	XTANDI	Oncology	\$3,784,206	308	\$12,286
9	MYRBETRIQ	Overactive Bladder/Urinary Incontinence	\$3,618,707	6,157	\$588
10	TRULICITY	Diabetes	\$3,255,324	3,014	\$1,080
11	IBRANCE	Oncology	\$3,082,998	234	\$13,175
12	<b>ENBREL SURECLICK</b>	Autoimmune Disease	\$3,035,193	407	\$7,457
13	STELARA	Psoriasis	\$3,024,071	142	\$21,296
14	VICTOZA	Diabetes	\$3,014,413	2,071	\$1,456
15	JARDIANCE	Diabetes	\$2,828,252	3383	\$836

# Top 15 Drugs – Partnership Plan (includes retirees) Calendar Year 2021 By Plan Paid

Rank	Drug	Disease Indication	Total Plan Paid	Script Count	Cost Per Script
1	HUMIRA PEN	Autoimmune Disease	\$5,304,536	1,212	\$4,377
2	REVLIMID	Oncology	\$1,675,052	102	\$16,422
3	STELARA	Psoriasis	\$1,615,127	162	\$9,970
4	DUPIXENT	Skin Disorders	\$1,586,958	570	\$2,784
5	VYVANSE	ADHD	\$1,305,237	5,000	\$261
6	IMBRUVICA	Oncology	\$1,052,760	78	\$13,497
7	<b>ENBREL SURECLICK</b>	Autoimmune Disease	\$1,042,182	392	\$2,659
8	OTEZLA	Autoimmune Disease	\$972,412	455	\$2,137
9	JAKAFI	Oncology	\$913,787	68	\$13,438
10	TRIKAFTA	Cystic Fibrosis	\$858,312	39	\$22,008
11	SKYRIZI	Psoriasis	\$788,413	60	\$13,140
12	TECFIDERA	Multiple Sclerosis	\$773,266	122	\$6,338
13	BIKTARVY	Viral Infections/HIV AIDS	\$767,023	274	\$2,799
14	IBRANCE	Oncology	\$740,693	67	\$11,055
15	AUBAGIO	Multiple Sclerosis	\$722,139	111	\$6,506



### Top 15 Prescription Drug Disease Indications State Plan Active Population

Rank	Disease Indication	Plan Paid	Script Count	Cost Per Script
1	Autoimmune Disease	\$21,656,416	7,797	\$2,778
2	Oncology	\$14,440,659	6,620	\$2,181
3	Psoriasis	\$9,971,075	2,071	\$4,815
4	Diabetes	\$9,863,039	43,604	\$226
5	Skin Disorders	\$9,747,600	53,284	\$183
6	Asthma/COPD	\$8,697,418	65,837	\$132
7	Multiple Sclerosis	\$7,602,859	1,599	\$4,755
8	Viral Infections/HIV AIDS	\$7,325,866	3,277	\$2,236
9	Cystic Fibrosis	\$5,854,237	416	\$14,073
10	ADHD	\$4,511,239	36,577	\$123
11	Blood Disorders	\$4,169,256	9,522	\$438
12	Mental Health/Neurorological Disorders	\$3,949,712	11,359	\$348
13	Seizure Disorder	\$3,907,717	33,955	\$115
14	Depression	\$3,661,894	84,331	\$43
15	Cardiovascular/Hypertension	\$3,593,671	123,225	\$29



### Top 15 Prescription Drug Disease Indications State Plan Non-Medicare Retirees

Rank	Disease Indication	Plan Paid	Script Count	Cost Per Script
1	Autoimmune Disease	\$9,949,557	3,005	\$3,311
2	Diabetes	\$8,019,361	23,045	\$348
3	Oncology	\$7,448,739	2,783	\$2,677
4	Asthma/COPD	\$4,998,611	23,276	\$215
5	Psoriasis	\$4,259,126	744	\$5,725
6	Multiple Sclerosis	\$4,011,712	832	\$4,822
7	Skin Disorders	\$3,401,528	18,584	\$183
8	Blood Disorders	\$2,206,869	5,186	\$426
9	Viral Infections/HIV AIDS	\$2,189,508	922	\$2,375
10	Depression	\$1,942,992	32,873	\$59
11	Cardiovascular/Hypertension	\$1,895,249	64,979	\$29
12	Lipid/Cholesterol Disorders	\$1,735,630	35,185	\$49
13	Seizure Disorder	\$1,698,319	16,348	\$104
14	Mental Health/Neurorological Disorders	\$1,663,829	5,721	\$291
15	Pain Management	\$1,538,621	35,046	\$44
13 14	Seizure Disorder  Mental Health/Neurorological Disorders	\$1,698,319 \$1,663,829	16,348 5,721	\$104 \$291

### Top 15 Prescription Drug Disease Indications State Plan Medicare Retirees

Rank	Disease Indication	Plan Paid	Script Count	Cost Per Script
1	Oncology	\$47,394,570	11,319	\$4,187
2	Diabetes	\$39,872,325	80,944	\$493
3	Blood Disorders	\$26,718,958	49,462	\$540
4	Autoimmune Disease	\$23,017,867	5,508	\$4,179
5	Asthma/COPD	\$20,419,023	67,204	\$304
6	Cardiovascular/Hypertension	\$13,773,255	301,828	\$46
7	Cardiovascular/Heart Disease	\$13,062,617	18,400	\$710
8	Multiple Sclerosis	\$10,257,120	1,133	\$9,053
9	Lipid/Cholesterol Disorders	\$9,911,711	143,004	\$69
10	Vaccines/Immunizing Agents	\$7,617,958	41,274	\$185
11	Psoriasis	\$7,511,744	1,040	\$7,223
12	Skin Disorders	\$7,505,490	36,450	\$206
13	Ulcer	\$6,668,630	69,132	\$96
14	Glaucoma	\$6,462,084	29,453	\$219
15	Ophthalmology	\$6,432,706	14,013	\$459

# Top 15 Prescription Drug Disease Indications Partnership Plan (includes retirees)

Rank	Disease Indication	Plan Paid	Script Count	Cost Per Script
1	Autoimmune Disease	\$10,946,124	4,140	\$2,644
2	Oncology	\$9,769,055	3,175	\$3,077
3	Diabetes	\$4,405,983	19,682	\$224
4	Multiple Sclerosis	\$4,018,822	788	\$5,100
5	Skin Disorders	\$3,936,454	23,270	\$169
6	Psoriasis	\$3,494,616	883	\$3,958
7	Asthma/COPD	\$3,115,945	25,205	\$124
8	Viral Infections/HIV AIDS	\$2,664,145	1,282	\$2,078
9	ADHD	\$2,147,579	18,605	\$115
10	Mental Health/Neurorological Disorders	\$1,834,177	5,618	\$326
11	Contraceptives	\$1,620,255	19,533	\$83
12	Cardiovascular/Hypertension	\$1,605,543	60,675	\$26
13	Seizure Disorder	\$1,537,974	15,367	\$100
14	Depression	\$1,490,701	40,632	\$37
15	Vaccines/Immunizing Agents	\$1,443,439	14,962	\$96



# Top 15 Medical Diagnosis Categories State Plan Active Population

Rank	Diagnosis Description	Plan Paid
1	Encounter for other aftercare and medical care <sup>1</sup>	\$31,074,842
2	Encounter for general examination without complaint, suspected or reported diagnosis <sup>2</sup>	\$18,519,483
3	Encounter for screening for malignant neoplasms	\$16,814,245
4	Multiple sclerosis	\$13,268,140
5	Dorsalgia (various types of back pain)	\$11,476,423
6	Other sepsis	\$11,196,335
7	Contact with and (suspected) exposure to communicable diseases	\$9,291,399
8	Other anxiety disorders	\$8,957,706
9	Encounter for other special examination without complaint, suspected or reported diagnosis	\$8,713,546
10	Liveborn infants according to place of birth and type of delivery	\$8,692,765
11	Other joint disorder, not elsewhere classified	\$8,496,311
12	Alcohol related disorders	\$8,320,287
13	Reaction to severe stress, and adjustment disorders	\$8,210,784
14	Abdominal and pelvic pain	\$7,998,403
15	Major depressive disorder, recurrent	\$7,976,565

<sup>&</sup>lt;sup>1</sup>This category captures admissions for cancer treatment, including chemotherapy, immunotherapy, and radiation therapy, as well as monitoring certain drug levels for patients on long-term drug therapy.

<sup>2</sup>This category captures routine physicals, well-child visits, and other general health examinations in patients who are currently not symptomatic.



### Top 15 Medical Diagnosis Categories State Plan Non-Medicare Retirees

Rank	Diagnosis Description	Plan Paid
1	Encounter for other aftercare and medical care <sup>1</sup>	\$17,032,133
2	Encounter for screening for malignant neoplasms	\$7,195,137
3	Osteoarthritis of knee	\$5,135,123
4	Encounter for general examination without complaint, suspected or reported diagnosis <sup>2</sup>	\$4,652,638
5	Dorsalgia (various types of back pain)	\$4,488,406
6	Other sepsis	\$4,318,733
7	Multiple sclerosis	\$4,112,304
8	Alcohol related disorders	\$3,529,276
9	Other joint disorder, not elsewhere classified	\$3,405,832
10	Osteoarthritis of hip	\$3,306,581
11	Pain in throat and chest	\$3,042,775
12	Malignant neoplasm of breast	\$3,041,979
13	Other spondylopathies	\$2,917,184
14	Encounter for other special examination without complaint, suspected or reported diagnosis	\$2,803,749
15	Major depressive disorder, recurrent	\$2,769,261
		_

<sup>&</sup>lt;sup>1</sup>This category captures admissions for cancer treatment, including chemotherapy, immunotherapy, and radiation therapy, as well as monitoring certain drug levels for patients on long-term drug therapy.

<sup>2</sup>This category captures routine physicals, well-child visits, and other general health examinations in patients who are currently not symptomatic.



### Top 15 Medical Diagnosis Categories State Plan Medicare Retirees

Rank	Diagnosis Description	Plan Paid
1	Encounter for other aftercare and medical care <sup>1</sup>	\$28,186,656
2	Other sepsis	\$22,338,854
3	Osteoarthritis of knee	\$11,150,221
4	Chronic kidney disease (CKD)	\$10,551,316
5	Type 2 diabetes mellitus	\$9,495,490
6	Chronic ischemic heart disease	\$9,114,575
7	Other retinal disorders	\$8,993,618
8	Atrial fibrillation and flutter	\$8,887,088
9	Fracture of femur	\$8,345,773
10	Age-related cataract	\$6,740,419
11	Other spondylopathies	\$6,596,692
12	Dorsalgia (various types of back pain)	\$6,336,963
13	Encounter for general examination without complaint, suspected or reported diagnosis <sup>2</sup>	\$6,301,837
14	Encounter for screening for malignant neoplasms	\$6,166,764
15	Respiratory failure, not elsewhere classified	\$6,113,217

<sup>&</sup>lt;sup>1</sup>This category captures admissions for cancer treatment, including chemotherapy, immunotherapy, and radiation therapy, as well as monitoring certain drug levels for patients on long-term drug therapy.

<sup>2</sup>This category captures routine physicals, well-child visits, and other general health examinations in patients who are currently not symptomatic.



# Top 15 Medical Diagnosis Categories Partnership Plan (includes retirees)

Rank	Diagnosis Description	Plan Paid
1	Encounter for other aftercare and medical care <sup>1</sup>	\$18,585,496
2	Encounter for screening for malignant neoplasms	\$9,197,440
3	Encounter for general examination without complaint, suspected or reported diagnosis <sup>2</sup>	\$9,036,211
4	Liveborn infants according to place of birth and type of delivery	\$8,149,275
5	Other sepsis	\$7,511,833
6	Contact with and (suspected) exposure to communicable diseases	\$6,189,078
7	Encounter for other special examination without complaint, suspected or reported diagnosis	\$5,025,353
8	Multiple sclerosis	\$4,994,513
9	Other anxiety disorders	\$4,993,679
10	Malignant neoplasm of breast	\$4,527,374
11	Dorsalgia (various types of back pain)	\$4,366,384
12	Osteoarthritis of knee	\$4,278,303
13	Alcohol related disorders	\$4,178,356
14	Reaction to severe stress, and adjustment disorders	\$4,007,396
15	Chronic kidney disease (CKD)	\$3,952,175

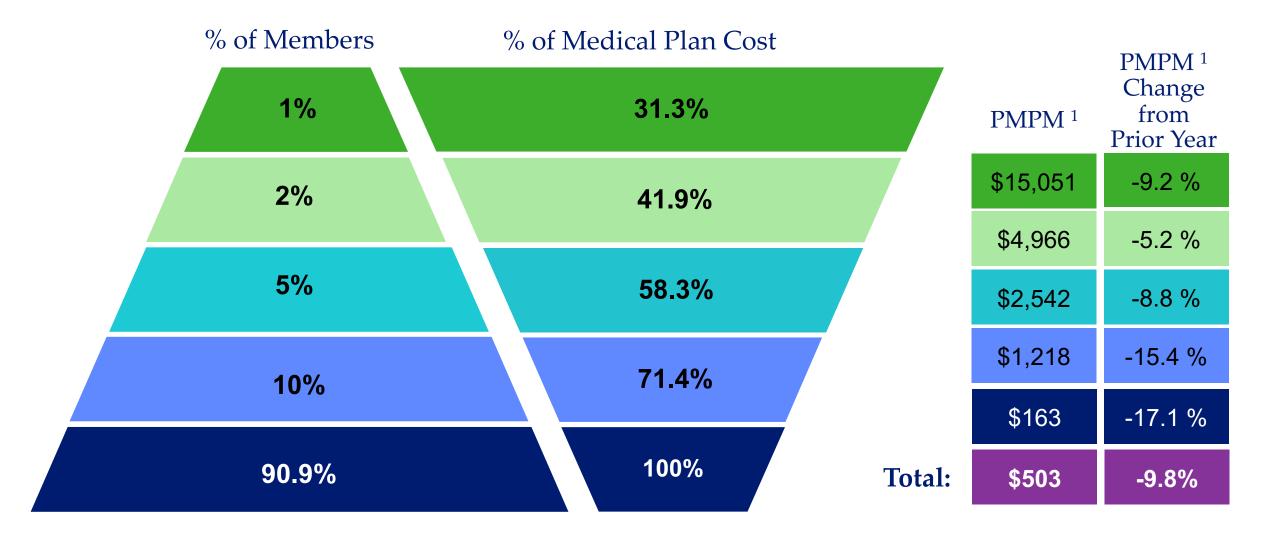
<sup>&</sup>lt;sup>1</sup>This category captures admissions for cancer treatment, including chemotherapy, immunotherapy, and radiation therapy, as well as monitoring certain drug levels for patients on long-term drug therapy.

<sup>2</sup>This category captures routine physicals, well-child visits, and other general health examinations in patients who are currently not symptomatic.

As Partnership retiree membership increases, they will be reported separately.

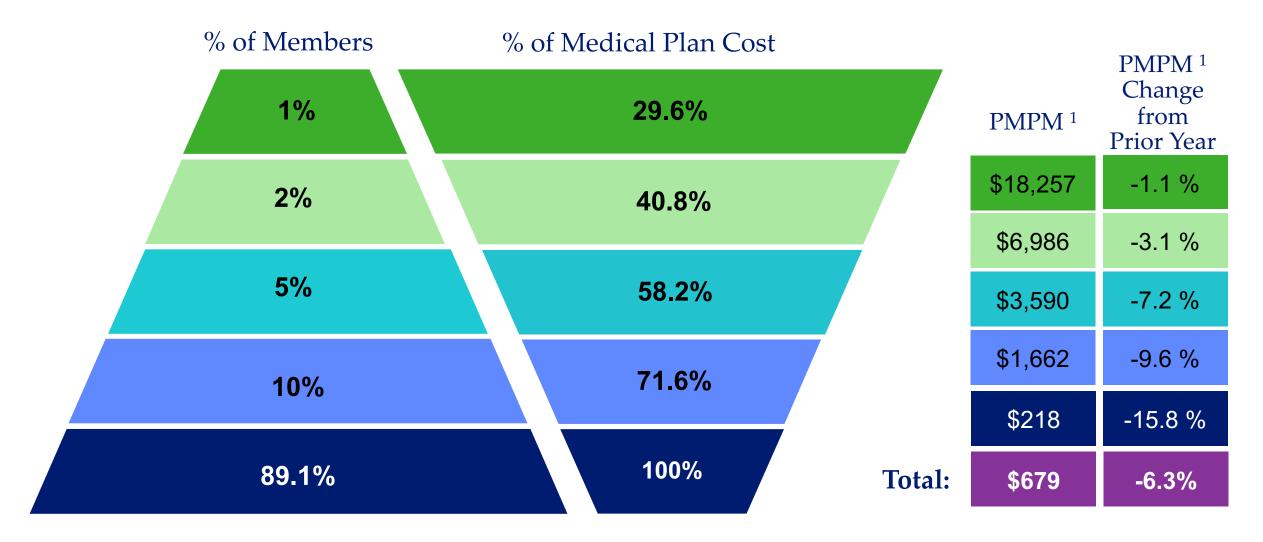


Calendar Year 2021 By Plan Paid-State Plan Active Population



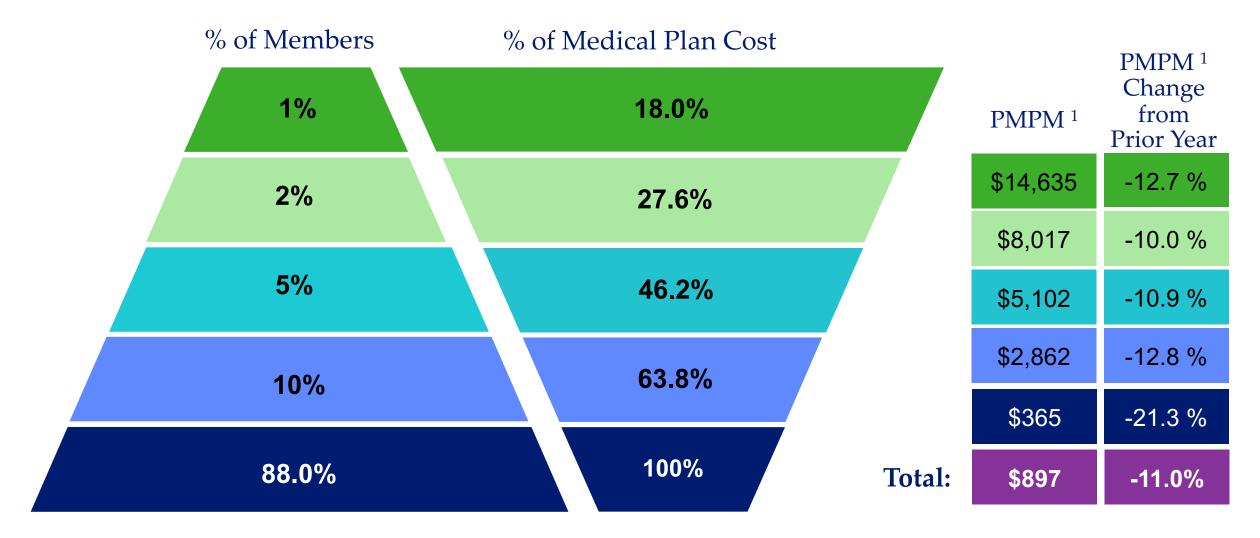


Calendar Year 2021 By Plan Paid-State Plan Non-Medicare Population





Calendar Year 2021 By Plan Paid-State Plan Medicare Population





Calendar Year 2021 By Plan Paid-Partnership Plan (includes retirees)

